

KWC DVS WATER SYSTEMS

World leader in supplying washroom solutions

Over 235 years of experience

KWC DVS has been specialising in products for commercial washrooms for over 200 years and Dart Valley Systems are a market leader in the field of water-saving products along with automatic washroom solutions for over 30 years. Together KWC DVS and DVS have united in order to provide one wonderful solution to specialist applications.

Washrooms in offices, factories and other workplace environments can be an important experience for users, from customers to employees. Our range has been designed to be robust and aesthetically pleasing in order to cater for all users.

With a complete range of sanitaryware including urinals and WC's, washbasins and integrated stylish accessories, along with touch-free water saving taps our products are suitable for any workplace. The standard and bespoke products within the washroom range are scalable to match the size and scope of any project.



ACCREDITATIONS 4 — 5

CE MARKING is applied to products to indicate conformity to the current regulations. Certifications can be found on our websites.

BREEAM KWC DVS can assist specifiers in achieving BREEAM points for projects with a range of water and energy efficient products.

UNIFIED WATER LABEL Part of the BMA, the water efficient product label focuses on specific water saving products that are particularly water efficient.



NSF TMV3

TMV3 scheme ensures that products are suitable for healthcare environments and provide a safe water supply.



HOLDERS OF ISO9001 globally recognised rigorous set of standards for quality management.

HOLDERS OF ISO14001 globally recognised rigorous set of standards for environmental management

ACCREDITED CONTRACTOR CHAS The

Contractors Health and Safety Assessment Scheme improves health and safety standards across the UK.

SAFE CONTRACTOR APPROVED

SafeContractor delivers a tailored health and safety accreditation.

CONSTRUCTIONONLINE Help buyers to simplify and speed up their search, improving resource and cost efficiency through the validation of purchasing decisions. Based on suppliers completion of multiple document working to the PAS 91 criteria.

RIBA CPD We offer a choice of RIBA approved CPD interactive seminars – a must for anyone specifying washrooms for commercial projects.

BMA The Bathroom Manufacturers association acts as an information highway between Industry Government and the consumer on all issues that affect the bathroom business in the UK.

WELS Australian Standards relating to product quality, including health and safety efficiency.



Institute of Healthcare
Engineering & Estate
Management is the
UK's largest specialist
Institute for the
Healthcare Estates
sector.



BIM LIBRARY A library of building products, with over 200 products listed and a number of corresponding BIM models.



WATER TECHNOLOGY LIST

(WTL) WTL provides details of products that qualify for the enhanced capital allowance scheme, KWC DVS ranges are listed in the database.

WORKPLACE WASHROOMS

From offices to factories...

Versatile washroom solutions from KWC DVS Water Systems UK

In today's commercial washroom environment design is becoming a big factor within the specification process, whether it be the integration of latest technology or design-led products. There are many products on the market that can create a smart and unique washroom to suit any budget. Washrooms can have an impact on the experience particularly in offices whether it be a client or employee the aesthetics and functionality are of key importance to any visitor. In larger work place washrooms such as big corporate offices or factory toilets water consumption can be an issue. Choosing efficient products can not only save hundreds of thousands of litres of water per year but also reduce running

Washrooms in office buildings project company values to visitors while also providing a feel-good factor to employees, that can have a motivating impact on them. Clean, hygienic washrooms and workspaces show your employees how much you value their dedication and eort. Clear shapes and easy-care surfaces based on contemporary designs foster a friendly atmosphere in a hygienic environment and form the ideal basis for establishing this value. We offer a wide range of products suitable for any office or workplace environment.

Project support

Specifying products for a project can be a long drawn out process, if you have a large project with various bespoke products and are unsure of what to specify, please get in touch with our pre-sales team. The support staff can offer product advice and pricing support on special products so you can achieve your specification and budget requirements.

For more information and advice call 01246 458900 or email ws-info.uk@KWC DVS.com. Alternatively you can go online and book an appointment with one of KWC DVS's experienced Specification Sales Managers who are happy to help and offer you support.



stainless





Composite material



Touch free Fasy options installation





Water saving products





SOAP AND SANITISER DISPENSERS

Perfect for the entrance of any building

Liquid soap and hand sanitiser dispensers

Manufactured from high quality durable stainless steel, these free-standing soap and sanitiser stations are ideal for almost any environment, from the foyer of any corporate building to office reception areas and factory canteens. Each unit can be easily refilled, either through the key lock fronts (KWC DVS branded versions) or access panel (DVS branded versions). The battery operated touch-free operation and free-standing design adds ultimate flexibility when positioning. For large workplace spaces with multiple buildings, bespoke outdoor dispensers are also available on request, please get in touch to enquire.



operation



& sanitiser









material







DVS TOUCH-FREE HAND SANITISER DISPENSER WITH STAND

High quality stand with a small footprint which includes a DVS branded bib sanitiser dispenser and concealed 1.6 -2 litre refillable bottle.* Please note the DVS branded dispenser is only suitable for alcohol-free sanitiser.

AC00-050 201.0624.808

AC00-008 201.0631.912 Alcohol-free 5 litre gel refill

TOUCH-FREE SANITISER/SOAP DISPENSER WITH SLIMLINE STAND

Slimline stand with a small footprint and anti-spill tray. All touch-free dispensers have inspection window and key lock.*

RODX627H-STD37 201.0624.739 Rodan sanitiser

RODX625H-STD37 201.0624.735 Rodan soap dispenser

STRX627-STD37 201.0631.094 Stratos sanitiser dispenser

STRX625-STD37 201.0624.801 Stratos soap dispenser

EXOS625X-STD37 201.0624.803 Exos. soap dispenser

EXOS627X-STD37 201.0631.096 Exos. sanitiser

TOUCH-FREE SOAP/HAND SANITISER DISPENSERS WITH PREMIUM STAND

Premium stand with a small footprint and anti-spill tray. All touch-free dispensers have inspection window and key lock.*

RODX627H-STD36 201.0624.740 Rodan sanitiser

RODX625H-STD36 201.0624.737 Rodan soap dispenser

STRX627-STD36 201.0631.097 Stratos sanitiser dispenser

STRX625X-STD36 201.0624.802 Stratos soap dispenser

EXOS625X-STD36 201.0624.804 Exos. soap dispenser


EXOS627X-STD36 201.0631.098 Exos. sanitiser



^{*}Junior heights and manual dispensers are also available.

MIRANIT COMPOSITE WASHBASINS

Stylish and practical



MIRANIT QUADRO WASHBASINS WITHOUT TAP

Dimensions: 125 x 530 mm (H x D)

ANMW410	203.0000.018	Single 600 mm (W)
ANMW420	203.0000.021	Double 1400 mm (W)
ANMW430	203.0000.024	Triple 2100 mm (W)

MIRANIT QUADRO WASHBASINS WITH TAP HOLES

Dimensions: 125 x 530 mm (H x D)

ANMW411	203.0000.149	Single 600 mm (W)
ANMW421	203.0460.133	Double 1400 mm (W)
ANMW431	203.0000.132	Triple 2100 mm (W)

MIRANIT RONDA WASHBASINS WITHOUT TAP

Dimensions: 125 x 530 mm (H x D)

ANMW210	203.0000.129	Single 600 mm (W)
ANMW220	203.0000.009	Double 1400 mm (W)
ANMW230	203.0000.013	Triple 2100 mm (W)

MIRANIT RONDA WASHBASINS WITH TAP HOLES

Dimensions: 125 x 530 mm (H x D)

ANMW211	203.0000.130	Single 600 mm (W)
ANMW221	203.0000.011	Double 1400 mm (W)
ANMW231	203.0000.131	Triple 2100 mm (W)

MIRANIT COMPOSITE WASHBASINS

Miranit composite washbasins are ideal for modern office toilets as they are manufactured from a robust solid surface material. Available in 1, 2 and 3 person wash stations the basins are ideal for even the largest facilities. The range includes Quadro square basins and Ronda rounded front basins with an option with or without tap holes. Pair with electronic or self-closing taps for a complete solution.



Composite

material









up to 80°C



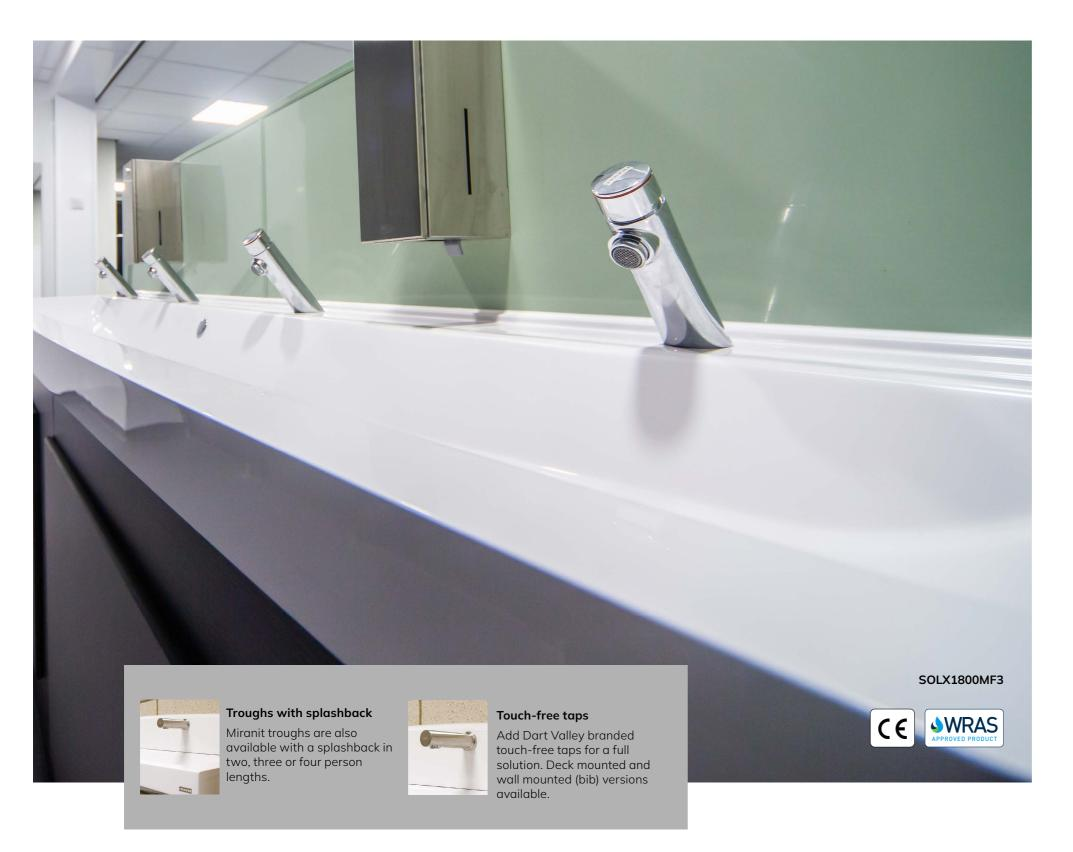


resistant

See the full range of taps on pages 18-21

MIRANIT COMPOSITE WASHTROUGHS

Stylish and practical





2 PERSON MIRANIT COMPOSITE WASHTROUGH

Trough dimensions: 1200 x 170 x 480mm (W x H x D)

SOLX1200	203.0000.217	Without tap holes
SOLX1200T	203.0000.226	With tap holes
SOLX1200E	203.0000.218	With electronic taps
SOLX1200MF3	203.0547.761	With self-closing taps



3 PERSON MIRANIT COMPOSITE WASHTROUGH

Trough dimensions: 1800 x 170 x 480mm (W x H x D)

SOLX1800	203.0000.229	Without tap holes
SOLX1800T	203.0000.238	With tap holes
SOLX1800E	203.0000.230	With electronic taps
SOLX1800MF3	203.0547.762	With self-closing taps



4 PERSON MIRANIT COMPOSITE WASHTROUGH

Trough dimensions: 2400 x 170 x 480mm (W x H x D)

SOLX2400	203.0000.241	Without tap holes
SOLX2400T	203.0000.249	With tap holes
SOLX2400E	203.0000.242	With electronic taps
SOLX2400MF3	203.0547.763	With self-closing taps

MIRANIT COMPOSITE WASHTROUGHS

Manufactured from a robust solid surface material KWC DVS's SOLX Miranit washtroughs are ideal for any workplace washroom area, providing a full hand washing solution. Available in 2, 3 or 4 person wash stations the troughs are ideal for any multiple WC washroom no matter the size. Different options available; with or without tap holes, with electronic or self-closing taps and splash-back options.











resistant


Composite material

Easy to

Resistant up to 80°C

RONDATOP AND QUADROTOP

Suitable for modern office environments





QUADROTOP COUNTERTOP BASIN

Countertop basin manufactured from Miranit composite material. No silicone required due to the integrated invisible seal.

Bowl dims: 355 x 100 x 535mm (W x H x D)

ANMT4001 203.0601.044 Without overflow **ANMT4002** 203.0601.041 With overflow



RONDATOP COUNTERTOP WASHBASIN

Countertop basin manufactured from Miranit composite material. No silicone required due to the integrated invisible seal.

Bowl dims: 355 x 100 x 355mm (W x H x D)

ANMT2001 203.0598.590 Without tap ledge **ANMT2002** 203.0598.591 With tap ledge

MODERN COMPOSITE WASHBASINS

The RONDAtop and QUADROtop countertop washbasins provide a modern design along with hygiene benefits. These eye catching centrepieces have been designed with a unique, integrated seal, providing a streamlined and hygienic finish with easy installation, making additional sealing with silicone is a thing of the past. If you're designing a new office block, these basins are the ideal choice to provide a modern look and finish.

Manufactured from Miranit composite material, the solid surface basins easily transform the whole washroom and can revamp the overall look and space. Miranit is a poured material and manufactured using a single mould creating a finished product without any adhesive seams or joints. Complement the washbasins with an elevated tap from the F5 range.



material .



and easy to







reauired

resistant

PLANOX WASHTROUGHS

Robust stainless steel troughs ideal for factory and industrial toilets

Stainless steel washtroughs

The Planox range of washtroughs offers a functional, easy-to-clean and user-friendly solution whilst ensuring optimum hygiene. Manufactured from 1.2mm thick grade 1.4301 (304) stainless steel with a satin polished finish, these troughs can withstand high usage areas and busy areas such factory or industrial washrooms. The troughs are seamlessly welded using an innovative robotic laser, making them highly resistant to dirt and bacteria. The 1cm lowered tap ledge stops water from spilling on to the floor, preventing hazards and maintaining excellent levels of hygiene.

Planox washtroughs

PL6T-UK	203.0564.759	600mm trough with tap ledge
PL8T-UK	203.0564.760	800mm trough with tap ledge
PL12T-UK	203.0563.654	1200mm trough with tap ledges
PL16T-UK	203.0564.761	1600mm trough with tap ledge
PL18T-UK	203.0564.762	1800mm trough with tap ledge
PL24T-UK	203.0564.763	2400mm trough with tap ledge
PL30T-UK	203.0564.767	3000mm trough with tap ledge

Also available with deck mounted taps, see brassware on pages 20-25

Planox washtroughs with bib taps

PL6-UK	203.0564.719	600mm trough without tap ledge
PL8-UK	203.0564.751	800mm trough without tap ledge
PL12-UK	203.0564.752	1200mm trough without tap ledge
PL16-UK	203.0564.754	1600mm trough without tap ledge
PL18-UK	203.0564.755	1800mm trough without tap ledge
PL24-UK	203.0564.757	2400mm trough without tap ledge
PL30-UK	203.0564.758	3000mm trough without tap ledge

Also available with bib taps, see brassware on pages 20-25

Optional shrouds

Conceal plumbing by adding a shroud (available in two sizes)

PL-SHROUD LRG 203.0563.655 23 x 305 x 244mm **PL-SHROUD SML** 203.0564.788 123 x 305 x 241mm

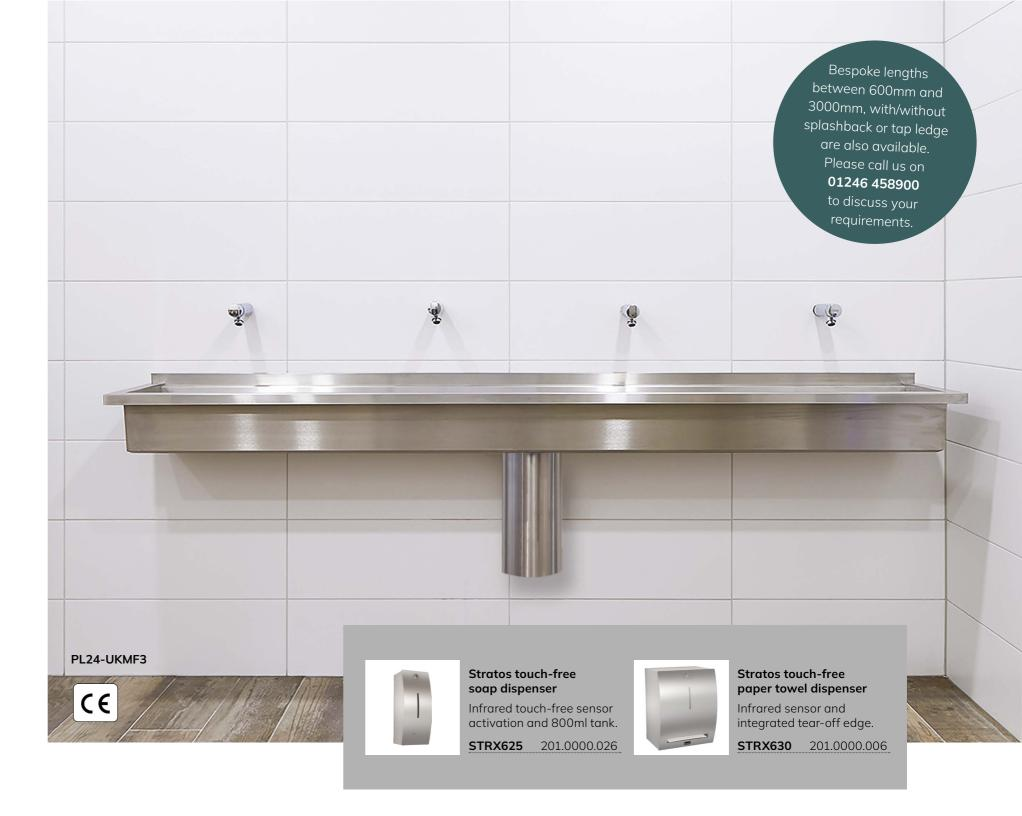












COMPLETE ANY WASHROOM

Manual and self-closing taps

F3 and F5 range of taps

In highly frequented washrooms, it is important to choose taps which reduce the impact of water wastage and vandalism whilst ensuring efficient hygiene. The F5 range of taps excel in functionality and style and come in three ranges; electronic, self-closing and lever taps. All KWC DVS F5S selfclosing taps have been designed with the patented KWC DVS Modular Innovation Cartridge (FRAMIC). The cartridge ensures stagnation-free, hydraulic control of the water flow and sets the highest hygiene

The F3 range has been designed with a classic look in mind. The traditional and elegant design of the F3 self-closing mixer taps are ideal for smaller washroom environments such as visitors centres.



plated brass



material





cartridge*

*F5S taps only



F5S SELF-CLOSING PILLAR MIXER*

F5S-Mix self-closing pillar mixer with adjustable, turn-proof temperature stop. Designed with the FRAMIC self-closing cartridge. Nominal 5 litres per minute flow rate.

F5SM1001 208.0563.593



F5S SELF-CLOSING PILLAR TAP*

F5S self-closing pillar tap (pre-mixed) with adjustable flow duration. Designed with the FRAMIC self-closing cartridge. Nominal 5 litres per minute flow rate.

F5SV1001 208.0563.594



F5L-MIX PILLAR LEVER TAP

Designed with a mixing cartridge with ceramic disc technology and thermostatic protection from scalding. Nominal 5 litres per minute flow

F5LM1001 208.0563.550 100mm project. **F5LM1002** 208.0563.591 125mm project.



F3S SELF-CLOSING PILLAR TAPS

Hydraulically controlled self-closing function which prevents water from flowing back through the system. Nominal 3 litres per minute

F3SM1001 208.0563.601 mixer tap **F3SV1001** 208.0519.518 pre-mixed



COMPLETE ANY WASHROOM

Hygienic, touch-free and water saving taps

High performance touch-free taps

Hand washing has never been so important as it is today. The touch-free range of taps provides ultimate flexibility in any washroom environment. With three different ranges; F5E, Aquarius wall mounted straight spouts and the Classic range there is a solution for any size or type of washroom. The range of taps are all electronically controlled and provide a hygienic touch-free hand washing solution even in the busiest of environments. These WRAS approved taps come in a range of finishes, from satin and high polish grade 316 stainless steel to high polished chrome plated brass. The range is fully programmable with additional functions such as hygiene purge, lockouts and anti-vandal features. DVS and KWC DVS hand held programmable remotes are sold separately.







stainless

options

material



clean

Programmable





AQUARIUS 45° SPOUT

Touch-free spout with a satin finish and PEX hoses. Nominal 5 litre per minute flow rate.*

AT03-011 208.0000.080 140mm project.



AQUARIUS STRAIGHT SPOUT

Touch-free spout with a satin finish and PEX hoses. Nominal 5 litre per minute flow rate.*

AT02-001 208.0000.077 150mm project. AT02-011 208.0606.402 200mm project.



F5E-MIX ELECTRONIC PILLAR MIXERS

For connecting to hot and cold water via connecting hoses, with an integrated backflow preventer. Nominal 5 litres per minute flow rate.

F5EM1001 208.0563.548 battery **F5EM1003** 208.0563.549 mains



CLASSIC SWAN TAP

Touch-free Classic Swan taps with PEX hoses and nominal 5 litre per minute flow rate. Manufactured from chrome plated brass.*

AT01-011 208.0617.515 145mm project. **AT01-001** 208.0481.307 145mm project.



Contribute to employee wellbeing

Showering facilities for employees

Providing shower facilities to staff is a great way to reward employees, shower and changing facilities are ideal for office spaces in big cities and employees who like fitness and may either run or cycle to work. Offering shower facilities is a great choice for new and modern buildings but also existing offices, particularly with our shower panels which can be easily integrated. The range of F5 and DVS branded range of showers offer a modern, easy to use solution. Designed with quality materials and is available in either Miranit composite or stainless steel are that are able to withstand high footfall and continuous use. Along with robust materials the F5 shower range offers a high energy efficiency and sustainability solution when pair with our water saving shower heads.



stainless







options













Miranit shower panel for wall mounting with DN 15 self-closing single control mixer and connecting nozzles for the shower head. Shower head sold separately*.

F5SM2026 210.0629.599



F5E THERM STAINLESS STEEL SHOWER PANEL

Stainless steel shower panel for wall mounting with thermostatic mixer and connecting nozzles for the shower head. Shower head sold separately*.

F5ET2020 210.0629.651



F5S MIX STAINLESS STEEL SHOWER

Stainless steel shower panel for wall mounting with DN 15 self-closing single control mixer and connecting nozzles for the shower head. Shower head sold separately*.

F5SM2020 210.0629.600



CEILING HEIGHT SHOWER TOWER WITH TACTILE SWITCH


Ceiling height shower tower with high security shower head and tactile switch. With concealed pipework, ligature resistant design and in-built TMV3.

SH01-005 210.0611.633



ACCESSORISE

Stylish and robust washroom accessories



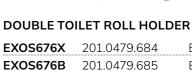
High quality stainless steel accessories

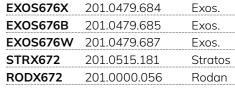
Accessories are a vital part of any washroom and breaking away from mismatching sanitaryware and accessories can separate your washroom from the rest. Adding coordinating ranges of accessories such as matching soap dispensers, hand dryers and waste bins can bring the room to life and add value to the whole washroom.



JUMBO TOILET ROLL HOLDER

EXOS670X	201.0479.701	Exos.
STRX670	201.0000.060	Stratos
CHRX670	201.0000.059	Rodan

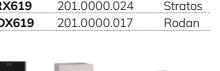






LIQUID SOAP DISPENSER

EXOS618X	201.0000.041	Exos.
EXOS618B	201.0000.039	Exos.
EXOS618W	201.0000.040	Exos.
STRX619	201.0000.024	Stratos
RODX619	201.0000.017	Rodan



HAND DRYER

EXOS220X	201.0479.675	Exos.
EXOS220B	201.0479.676	Exos.
EXOS220W	201.0479.677	Exos.
STRX220	201.0473.301	Stratos
RODX310	201 0000 132	Rodan







HAND TOWEL DISPENSER

EXOS637X	201.0000.047	Exos.
EXOS637B	201.0000.045	Exos.
EXOS637W	201.0000.046	Exos.
STRX600	201.0515.168	Stratos
RODX600	201.0000.000	Rodan







WASTE BIN

EXOS605X	201.0000.035	Exos.
EXOS605B	201.0000.033	Exos.
EXOS605W	201.0000.034	Exos.
STRX607	201.0000.078	Stratos
RODX607	201.0000.089	Rodan

SOAP AND SANITISER DISPENSERS

Robust, elegant and touch-free washroom accessories



VANDAL RESISTANT TOUCH-FREE SOAP AND SANITISER DISPENSER

Stainless steel touch-free dispenser. 800ml refill tank.

AC00-030 201.0615.051

EXOS. TOUCH-FREE SANITISER/SOAP DISPENSERS

Stainless steel touch-free dispensers. 800ml refill tank.

EXOS627X 201.0631.106 Sanitiser dispenser-steel front **EXOS625X** 201.0000.044 Soap dispenser - steel front **EXOS625B** 201.0000.042 Soap dispenser - black front

EXOS625W 201.0000.043 Soap dispenser - white front EACCS055 230.0601.308 Sanitiser conversion kit

STRATOS TOUCH-FREE SANITISER/SOAP DISPENSERS

Stainless steel touch-free dispenser. 800ml refill tank.

STRX627 201.0631.105 Sanitiser dispenser **STRX625** 201.0000.042 Soap dispenser **EACCS057** 230.0598.604 Sanitiser conversion kit

RODAN TOUCH-FREE SANITISER/SOAP DISPENSERS

Stainless steel touch-free dispensers. 800ml refill tank.

RODX627H 201.0615.053 Sanitiser dispenser RODX625H 201.0622.783 Soap dispenser EACCS055 230.0601.308 Sanitiser conversion kit

WALL MOUNTED SOAP AND SANITISER **DISPENSERS**

Maximise hand hygiene with the KWC DVS range of soap and sanitiser dispensers. Manufactured from high quality stainless steel, this durable touch-free range of soap and sanitiser dispensers release a predefined amount of soap when triggered. The four different styles enable a perfect fit for any washroom whether it be a small family run business or large corporate office.



Touch free

operation



stainless







material

KEEP STAFF HYDRATED

Drinking fountains for all types of workplace





STAINLESS STEEL CENTINEL DRINKING FOUNTAIN

Manufactured from 1.2mm thick grade 304 stainless steel. Supplied complete with 19mm waste.

G20100N 213.0000.011 Bubbler only

G20109N 213.0000.013 Bubbler & bottle filler



STAINLESS STEEL DRINKING FOUNTAIN

Manufactured from 1.2mm thick grade 304 stainless steel. Designed with a flat pressed rectangular top with rounded edges.

ANMX300 213.0000.024 Bubbler only

ANMX306 213.0000.002 Bubbler & bottle filler



STAINLESS STEEL DRINKING FOUNTAIN WITH **PEDESTAL**

Manufactured from 1.2mm thick grade 304 stainless steel. Designed with a flat pressed rectangular top.

ANMX301 213.0000.025 Bubbler only

ANMX307 213.0000.003 Bubbler & bottle filler



FLOOR STANDING CHILLED DRINKING FOUNTAIN WITH WATER FILTER

The fountain is for connection direct to the water mains to supply an unlimited amount of fresh chilled water.

ANMX308 213.0000.004 Bubbler only

ANMX309 213.0000.005 Bubbler & bottle filler

KWC DVS BRANDED DRINKING FOUNTAINS

The free-standing or wall-mounted drinking fountains, made of stainless steel, are the perfect addition to any workplace. Combined with bubblers and bottle fillers, they can quench the thirst of any employee. Fresh drinking water helps staff stay hydrated and can aid productivity, allowing employees perform better mentally and physically.















fixina kit available

304 stainless

Chilled options

SANITARYWARE 30 - 31

Robust touch-free WCs, flushvalves and cistern kits





CAMPUS FLOOR STANDING PUSH FIT WC PAN

Manufactured from grade 304 steel. Flushing certified to EN 997, concealed flushing rim with min. 4 litre flushing capacity.

СМРХ597В	205.0000.012	Black seat and lid
CMPX597G	205.0000.013	Grey seat and lid
CMPX597W	205.0000.015	White seat and lid



CAMPUS WALL MOUNTED PUSH FIT WC PAN

Manufactured from grade 304 steel. Flushing certified to EN 997, concealed flushing rim with min. 4 litre flushing capacity.

МРХ592В	205.0000.002	Black seat and lid
MPX592G	205.0000.003	Grey seat and lid
MPX592W	205.0000.005	White seat and lid



CONCEALED PLASTIC CISTERN KIT

Kit includes; WRAS approved side entry valve, 2" to 1½" flush pipe, back to pan connector, enhanced flushing concealed cistern kit (flush valve sold separately).

WC02-014 209.0610.923

SANITARYWARE

Modern washrooms need to be functional, stylish and long lasting. KWC DVS have designed a range of robust sanitaryware for a wide range of facilities, whether it be a simple renovation or complete washroom revamp.

KWC DVS's stainless steel WCs are a perfect choice for any workplace washrooms. The range of grade 304 stainless steel sanitaryware is extremely robust and has been designed to match our range accessories, providing a modern industrial feel. The Dart Valley branded flush valves and cisterns can complete any busy washroom and provide a water saving solution.











304 stainless

Robust construction

STAINLESS STEEL URINALS

Save water with standard and waterless urinals





URINAL POD

Stainless steel urinal pods.

CMPX538WF	205.0000.057	push fit, water-free
CMPX538P	205.0000.047	push fit, electronic
CMPX538CD	205.0000.044	push fit, duct mounted
HDTX538P	205.0000.052	bolt fix, electronic



WATERLESS URINAL SLAB

Stainless steel waterless urinal slabs, easy to maintain with unique key system, available with left and right hand

G20125L	205.0560.088	1200mm left hand
G20125R	205.0000.066	1200mm right hand
G20126L	205.0553.762	1800mm left hand
G20126R	205.0553.763	1800mm right hand



CENTINEL SLAB URINAL

Stainless steel urinal with concealed sparge pipe. Bespoke lengths and exposed sparge pipe options are also

G20117N	205.0000.058	1200 x 300 x 555mm (91)
G20123N	205.0000.064	1500 x 300 x 555mm (9I)
G20118N	205.0000.059	1800 x 300 x 555mm (13.5l)
G20119N	205.0000.060	2400 x 300 x 555mm (13.5l)

STAINLESS STEEL URINALS

Over half of 'domestic' water used in commercial premises can be due to urinals operating without flush controls. Adding the correct flush controls such as DVS Flushmatic, or installing waterless products can vastly reduce water bills with minimal initial outlay, particularly in busy office environments.

All KWC DVS branded urinals are manufactured from robust 1.2mm thick grade 1.4301 (304) stainless steel with a satin finish. The urinals have been specifically designed for easy installation and maintenance.













maintenance

material

Water saving

Efficient design

304 stainless

CATERING SOLUTIONS

Office canteen and dining areas

Catering and hand washing

KWC DVS Water Systems has a range of solutions for workplaces and shared office buildings with kitchens, canteens and food halls. When working with food processing on a daily basis or having multiple users, continous hygiene is an obvious requirement. Functionality, material selection and easy cleaning are essential for equipment in the food processing industry in order to guarantee the continuous high quality of the food being produced. The range includes catering sinks, preparation tables and a variety of wall shelves. Manufactured from grade 304 stainless steel, this material is highly durable, resistant to corrosion and long lasting. Stainless steel is the perfect material for any large kitchen or catering environment and with a range of inset basins, optional supports, stands and shelves (sold separately) and complementary parts including taps and waste kits provide a full



stainless



Robust

construction









SINGLE BOWL SINGLE DRAINER MINI **CATERING SINK**

Manufactured from 1.2mm thick austenitic grade stainless steel polished to a satin finish. Dimensions: 1000 x 900 x 600mm (W x H x

E20601L 214.0000.000 Left hand drainer **E20601R** 214.0000.000 Right hand drainer



REVERSIBLE SINKS

Manufactured from grade 304 stainless steel these multi-purpose sinks are ideal for canteens or staff room sinks.

F0306NP	203.0529.988	Single bowl
sink		
F0309NP	203.0529.985	Bowl 1/2 sink

WALL SHELVES

Manufactured from 1.2mm thick grade 1.4016 (430) stainless steel polished to a satin finish.

F10512N	214.0000.168	900 x 300mm
F10515N	214.0000.171	1800 x 300mm

Additional variants and sizes are available, please get in touch to request more information.

*Stand pack sold separately.





MINI WALL TABLES

Mini wall tables are manufactured from 1.2 thick austenitic grade stainless steel polished to a satin finish.*

F20601Z	214.0000.121	1200 x 900mm
F20600Z	214 0000 119	900 x 600mm





CLEANING SOLUTIONS

Stainless steel janitorial and cleaning





FLOOR STANDING STAINLESS STEEL JANITORIAL

Manufactured from grade 1.4301 (304) stainless steel (lower bowl 0.9mm thick) complete with monobloc

G20050N 207.0000.058



FLOOR STANDING STAINLESS STEEL BUCKET

Manufactured from grade 1.4301 (304) stainless steel, material thickness 1.2mm, with splash back, hinged grating, 38mm BSP waste fitting.

G21663N 207.0000.060

MAINTENANCE

Maintenance is key in any large workplace with a high number of employees. Behind the scenes of any office, factory or industrial place of work are cleaning facilities which are absolutely vital in order to keep hygine standards to a maximum. Ensure you have the correct products that will last for years to come and provide the maintenance staff with the correct tools to carry out a high standard of cleaning with KWC DVS's range of janitorial and utility products.

KWC DVS's cleaning and janitorial range includes general kitchen sinks, bucket and cleaners sinks, janitorial units and a variety of utility sinks. All manufactured from grade 304 stainless steel these products guarantee the best quality.









Easy to

maintenance

316 lab

Northern office

KWC DVS Ltd 14 Napier Court Gander Lane Barlborough S43 4PZ Phone +44 (0)1246 458900 kwcdvssales@kwc.com www.franke.co.uk

Southern office

KWC DVS Ltd Kemmings Close Long Road Paignton, Devon TQ4 7TW Phone +44 (0) 1803 529021 kwcdvssales@kwc.com www.dartvalley.co.uk

