

## SAFE ENSUITE LOW PROFILE BASIN - NTH

Model line: SAFE ENSUITE WASH BASINS



## VR01-081

SAFE ENSUITE LOW PROFILE BASIN - NTH (NO TAP HOLES)

Safe Ensuite Low Profile Basin; moulded impact resistant construction, vandal and ligature resistant, suitable for mental healthcare, healthcare and custodial applications.

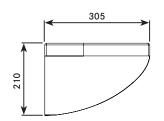
## Technical data

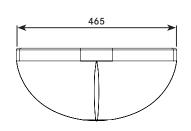
Material	High performance composite material (GRP)
Weight	7.95 kg
Overall Dimensions	465mm (w) x 210mm (h) x 305mm (d)
Type of Mounting	M12 x 300mm all-thread studding (included)
Waste Outlet	Rear concealed waste outlet (VR01-032)
	(requires 1 1/4" / 32mm running trap)

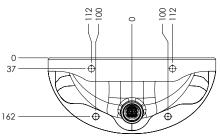
## Additional Information:

-Supplied Fixing Kit - Suitable for 250mm Wall Thickness

(For fixing kits for walls deeper than 250mm please contact KWC DVS for details)







ALL DIMENSIONS IN MM UNLESS STATED OTHERWISE