HIGH SECURITY BTW WC PAN

WITH L/H & R/H INFILL

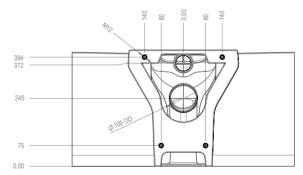
VR01-046

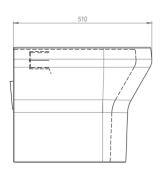
High Security WC Pan with double infill; water efficient 4 litre flush, domestic aesthetic, moulded impact resistant construction, vandal and ligature resistant, suitable for mental healthcare, healthcare and custodial applications.

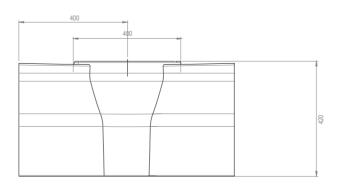
PRODUCT NUMBER	
VR01-046	

TECHNICAL DATA	
Material	High Performance Composite material
Gross weight	33.3 kg
Overall dimensions	510mm (d) x 800mm (w) x 420mm (h)
Type of mounting	Thru wall 4 x 12mm Stainless Steel allthread studding (incl.)
Flush inlet	Ø 55mm
Waste outlet	Ø 100mm
Single flush volume	4 L
Additional features	Hygienic non-porous surface
	Concealed rear waste outlet
	Large trap to reduce blockages
	Warm to the touch surface, eliminates 'icy shock'
	Fixing kit for walls up to 150mm thick provided, optional
	kits available











Last updated: 2019-04-11, Dart Valley Systems

